



Type 6213 HP can be combined with...



Cable plug

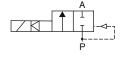
Timer unit (only for AC)

The Type 6213 HP is a 2/2-way normally closed solenoid valve with a forced coupled diaphragm system.

Note

The differences between standard version 6213 and Type 6213 HP - high performance valve are the higher spring forces combined with high power coils. The valve switches without differential pressure from 0 bar with gases and liquids.

Circuit function A



Servo-assisted 2/2-way valve, normally closed, with 2-way pilot control

2/2-way Solenoid Valve for fluids and gases, 0 - 10 bar, G 1/2 - G 1

- Switches without differential pressure
- For gases and liquids
- Forced coupled diaphragm system
- Push-over coil with high performance
- Anti-waterhammer, low noise
- High flow rate (K_v value)

Technical data						
Orifice	DN 13 - 20					
Body material	Brass acc. to DIN EN 50930-6, (stainless steel on request)					
Coil material	Ероху					
Coil insulation class	Н					
Inner part of valve	Stainless steel and PPS					
Seal material	NBR (FKM and EPDM on request)					
Media	neutral fluids, water, hydraulic oil, oil and fats without additives					
Media temperature NBR FKM EPDM	-10 to +80°C 0 to +120°C -30 to +120°C					
Ambient temperature	max. +55°C					
Voltages	24 V DC 24/230 V 50-60 Hz (other voltages on request)					
Voltage tolerance	±10%					
Duty cycle	100% continuous rating					
Electrical connection	Tag connector acc. to DIN EN 175301-803 Form A (previously DIN 43650) for cable plug Type 2508 (see Ordering chart for accessory)					
Protection class	IP 65 with cable plug					
Installation	As required, preferably with actuator upright					
Response times 1)	150 - 1000 ms (depending on orifice and differential pressure)					

¹⁾ Measured at valve outlet at 6 bar and +20°C Opening pressure build-up 0 to 90% Closina pressure decay 100 to 10%

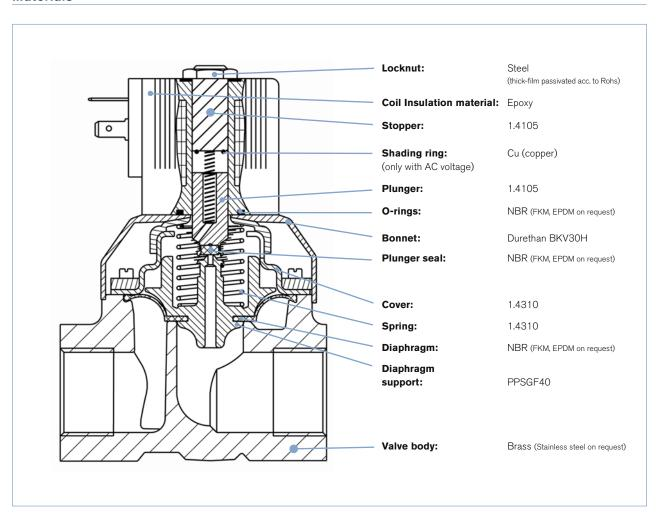


Technical data (cont)

Power consumption								
Coil size	Inrush	Hold (hot co	Weight					
DN	AC [VA]	AC [VA/W]	DC [W]	[kg]				
13	125	37/16	16 (17)	0.45				
20	140	37/16	16 (17)	1.38				

 $^{^{\}rm 1)}$ Values in brackets at coil temperature 20 $^{\rm o}{\rm C}$

Materials





Ordering chart for valves (other versions on request)

Valves with brass body, without cable plug

	_	-		Item no. per voltage/frequency [V/Hz]					
Circuit	Port connection	Orifice [mn	Kv value water [m³/h] ¹)	Pressure range [bar] ²⁾	024/DC	024/50-60	230/50-60		
A 2/2-way valve NC	Brass body, NBR diaphragm								
A	G 1/2	13	3.6	0 - 10	178 900	178 899	178 902		
	G 3/4	13	3.6	0 - 10	178 904	178 903	178 905		
	G 3/4	20	8.3	0 - 10	178 907	178 906	178 908		
Р	G 1	20	8.3	0 - 10	178 910	178 909	178 911		

¹⁾ Measured at +20°C, 1 bar 2) pressure at valve inlet and free outlet, 3) Pressure data [bar]: Overpressure with respect to atmospheric pressure.

Please note that the cable plug has to be ordered separately, see Ordering chart for accessory below and separate datasheet, Type 2508

Further versions on request

Port connection NPT, Rc thread

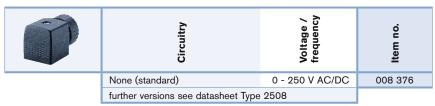
Voltage

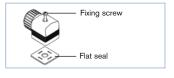
Non-standard voltages

Material Seal FKM and EPDM Body material stainless steel

Ordering chart for accessory

Cable plug Type 2508 according to DIN EN 175301-803 Form A

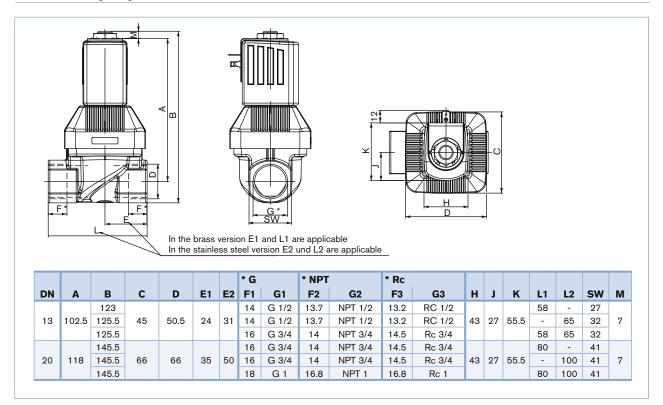




The delivery of a cable plug includes the flat seal and the fixing screw. For other cable plug versions acc. to DIN EN 175301-803 Form A (previously DIN 43650), see Accessories or separate datasheet Type 2508.



Dimensions [mm]



To find your nearest Bürkert facility, click on the orange box $\, o \,$

www.burkert.com